



No Excuses, No Delays: Strong Nursing Home Staffing Standards Now!

March 21, 2024

About the Consumer Voice

The leading national voice representing consumers in issues related to long-term care

- Advocate for public policies that support quality of care and quality of life responsive to consumers' needs in all long-term care settings.
- Empower and educate consumers and families with the knowledge and tools they need to advocate for themselves.
- Train and support individuals and groups that empower and advocate for consumers of longterm care.
- Promote the critical role of direct-care workers and best practices in quality care delivery.



SEIU represents 2 million workers in the U.S., Canada and Puerto Rico.

That includes 180,000 nursing home workers in 25 states + Canada.





- The program is being recorded
- Use the Q&A feature for questions for the speakers
- Use the chat feature to submit comments or respond to questions from speakers or other attendees
- Please complete the evaluation questionnaire when the webinar is over.
- Links to resources will be posted in the chat box and will be posted to the Consumer Voice website theconsumervoice.org





- Sarah Cubba, Med Tech, SEIU Local 503
- **Donna Wilkes,** Washington, D.C. Nursing Home Resident
- Ernest Tosh, Founding Attorney, Bedsore.Law





Donna Wilkes



NURSING HOME FINANCES

HIDE THE MONEY

 \cap

HOW COULD THE FACILITY STAFF MORE?

WE HAVE NO MONEY.



RECENT RELEVANT ARTICLES

For-profit nursing homes are cutting corners on safety and draining resources ..., The Conversation, Sean Campbell and Charlene Harrington.

Tunneling and Hidden Profits in Health Care, Ashvin Gandhi and Andrew Olenski.

Where do the Billions of Dollars Go?, Consumer Voice Report 2023

ORIGINAL INCOME STATEMENT

 \mathbf{O}

 \cap

Ó

0

Q

 \bigcirc

 \bigcirc

 \bigcap

 \cap

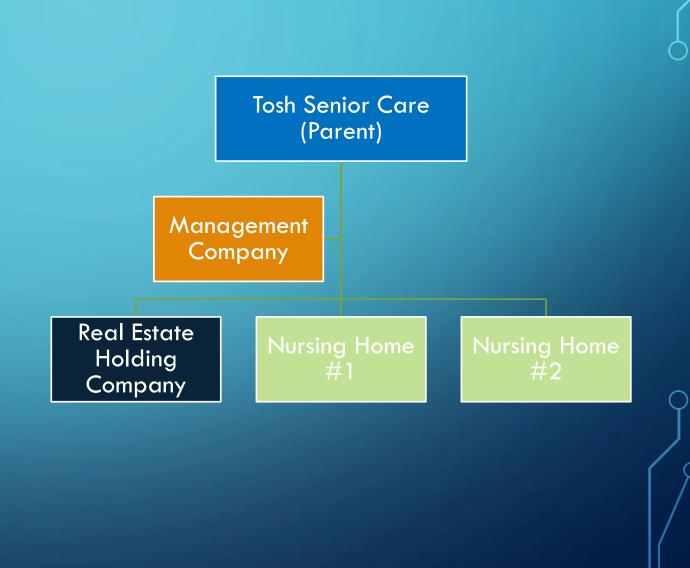
Income Statement		
Revenue		
Total Patient Revenue (Billing)	\$16,000,000	
Less: Contractual Allowances	1,750,000	
Net Patient Revenue	14,250,000	
Expenses		
Total Operating Expenses	\$13,000,000	
Net Income (Profit or Loss)		
Net Income	\$1,250,000	

INCOME STATEMENT

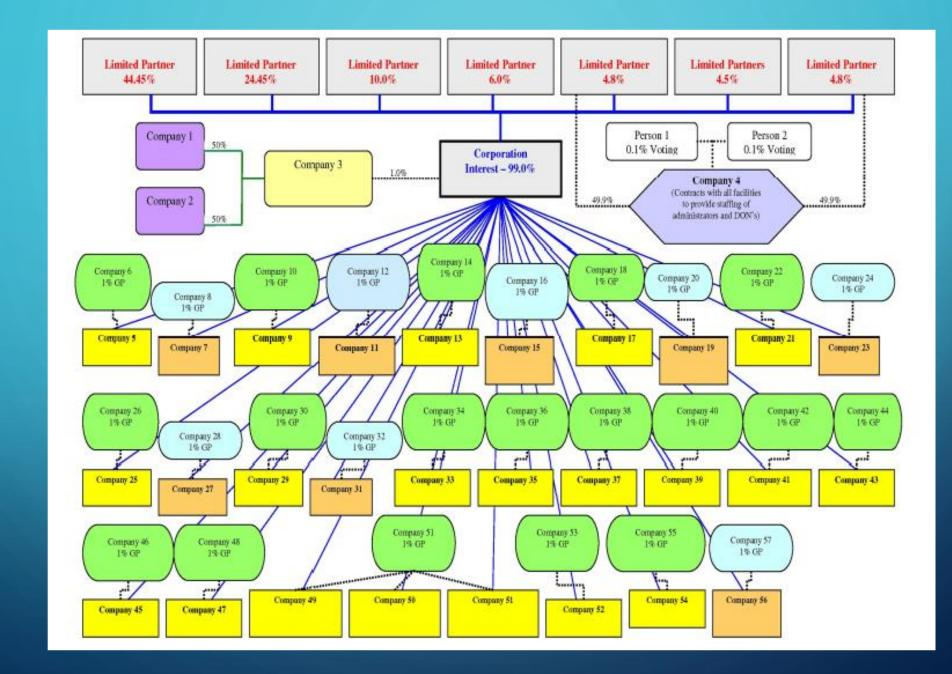
Incom	e Statement		
Revenue			
Total Patient Revenu	e (Billing)	\$16,000,000	
Less: Contractual All	lowances	1,750,000	
Net Patient Revenue		14,250,000	
Expenses			
Total Operating Exp	enses	<mark>\$13,000,000</mark>	
Net Income (Profit or I	Loss)		
Net Income		\$1,250,000	
/			
			1

INCOME STATEMENT

NURSING HOME CHAIN STRUCTURE



λ



Ω

HOW DOES THE USE OF RELATED PARTIES IMPACT STAFFING?



FIX THE INCOME STATEMENT

 \mathcal{O}

 \cap

Q

0

Q

 \bigcirc

 \bigcirc

 \bigcap

 \cap

	Income Statement	
	Revenue	
	Total Patient Revenue (Billing)	\$16,000,000
	Less: Contractual Allowances	1,750,000
5	Net Patient Revenue	14,250,000
	Expenses	
	Total Operating Expenses	<mark>\$13,000,000</mark>
	Net Income (Profit or Loss)	
	Net Income	\$1,250,000
1		

INCOME STATEMENT

		Expenses			
		Real Estate (Owned)			
	\backslash	Mortgage Payment	\$500,000		
		Taxes	100,000		
6		Total for Real Estate	600,000		
)					
1					



Expenses		
Real Estate (Owned)		
Mortgage Payment	\$500,000	
Taxes	100,000	
Total for Real Estate	600,000	
Real Estate (Rented)		
Lease Payment	\$2,000,000	
Total for Real Estate	\$2,000,000	

EXPENSES

	Expenses				
	Real Estate (Owned)				_
	Mortgage Payment	\$500,000			_
	Taxes	100,000			
S	Total for Real Estate	600,000			
	Real Estate (Rented)				
	Lease Payment	\$2,000,000			
	Total for Real Estate	\$2,000,000			
	Increased Real Estate Expense	\$1,400,000	•	Siphon	
	\land				

EXPENSES

	Income Statement	
	Revenue	
	Total Patient Revenue (Billing)	\$16,000,000
	Less: Contractual Allowances	1,750,000
5	Net Patient Revenue	14,250,000
	Expenses	
	Total Operating Expenses	<mark>\$13,000,000</mark>
	Net Income (Profit or Loss)	
	Net Income	\$1,250,000
1		

INCOME STATEMENT

Income Statement		
Revenue		
Total Patient Revenue (Billing)	\$16,000,000	
Less: Contractual Allowances	1,750,000	
Net Patient Revenue	14,250,000	
Expenses		
Total Operating Expenses	<mark>\$14,400,000</mark>	Added \$1,400,000
Net Income (Profit or Loss)		
Net Income (Loss)	\$(150,000)	

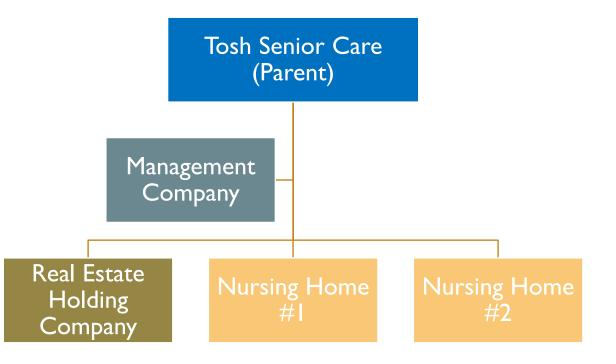
INCOME STATEMENT

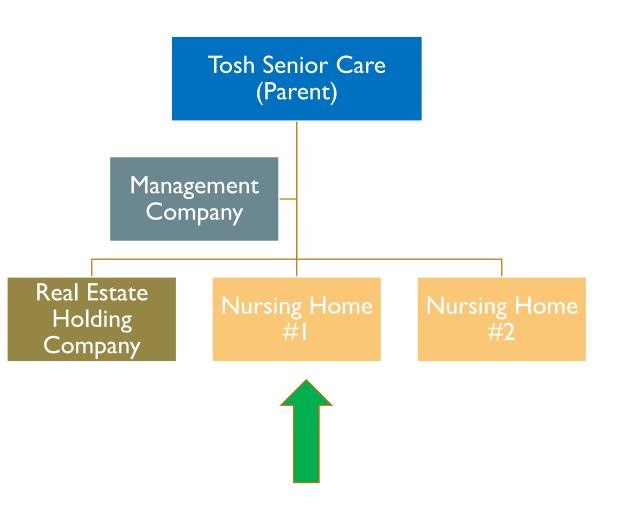
NOTRANSPARENCY

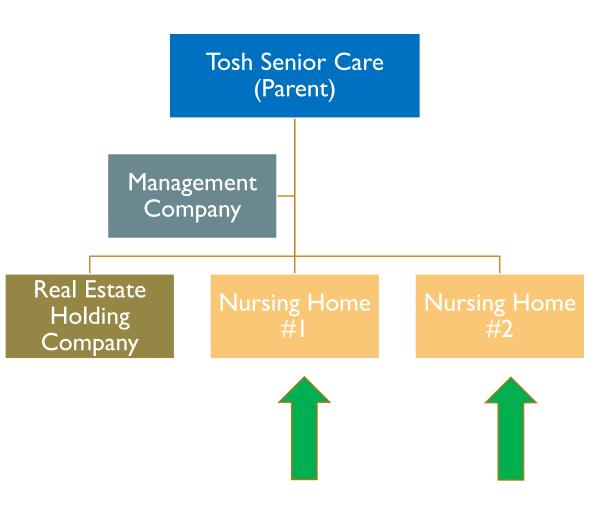
Hidden money, horrible outcomes.

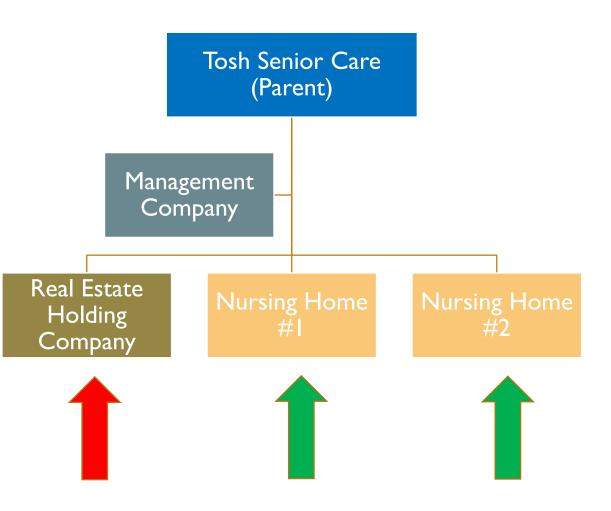


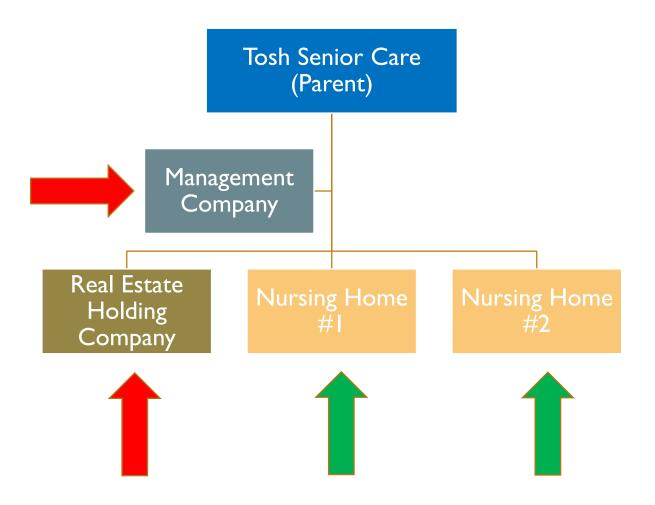
CORPORATE STRUCTURE

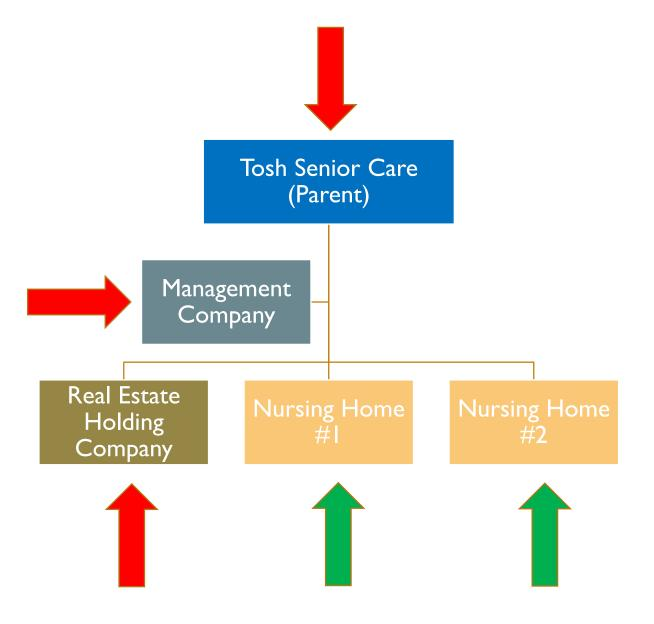












BIGGEST QUESTION?



IS POOR CARE DUE TO UNDER REIMBURSEMENT OR UNDER UTILIZATION?

Biggest Question



EASY ANSWER?



CONSOLIDATED FINANCIAL REPORTS FROM THE PARENT TO THE BOTTOM OF THE CORPORATE **STRUCTURE AND DISCLOSURE OF OWNERSHIP ALL THE** WAY TO THE INDIVIDUAL INVESTORS.

Easy Answer





THANK YOU

Ernest C.Tosh

ErnestTosh@Bedsore.Law (877) 460-0248

What you can do!

Tell your members of Congress to oppose efforts to derail the staffing standard.

Letters to the editor

Call for transparency in nursing home finances!





Connect with us!

- theconsumervoice.org
- info@theconsumervoice.org
- **f** The National Consumer Voice for Quality Long-Term Care
- @Consumer Voices